Mon., December 3, 2018 GA

- > Complete warm-up.
- ➤ Wait for instruction.



Warm-up: Answer the following in 2-3 complete sentences.

Review your notes; then identify two differences between black-figure and red-figure vase painting.

Today, we will:

1: Paint scratchboard; begin myth research

3: Paint scratchboard; begin sketch

5: Weave;

6" weaving DUE WEDNESDAY

6: Work on Op Art Project

SB 8 and 9: Due 12/5 or 12/6

8: Moving object (car, animal, people, etc.)

- Be creative
- Fill page
- Color/shade

9: Free sketch

- School appropriate
- Fill page
- Color/shade





Monday, Dec. 3, 2018 Intro

- > Complete warm-up.
- Collect materials from drawer and back table



Warm-up: Answer the following in 3-5 complete sentences.

What type of sculpture is the bronze work to the left? What could be a potential interpretation or 2 of this work?

Today, we will:

Work on Tube Sculpture construction

SB9: Illustrate the Wind

- Fill page
- Color/shade
- Effort—min. 30 minutes



Tues., December 4, 2018 GA

- Complete warm-up.
- > Listen for instructions.



Warm-up: Answer the following in 2-3 complete sentences.

What is the color scheme of this room? Where do you find these colors on the color wheel?

Today, we will:

1: sketch myth

3: scratch Greek Vase

5: Weave;

6" weaving DUE WEDNESDAY

6: Introduce weaving; work on Op Art

Project

SB 8 and 9: Due 12/5 or 12/6

8: Moving object (car, animal, people, etc.)

- Be creative
- Fill page
- Color/shade

9: Free sketch

- School appropriate
- Fill page
- Color/shade





Tuesday, Dec. 4, 2018 Intro

- Complete warm-up.
- Collect materials from drawer and back table



Warm-up: Answer the following in 3-5 complete sentences.

What type of sculpture is the stone work to the left? This type of sculpture can be characterized as HIGH or LOW—what does that mean? How was it likely made?

Today, we will:

Work on Tube Sculpture construction

SB9: Illustrate the Wind

- Fill page
- Color/shade
- Effort—min. 30 minutes



Wed., December 5, 2018 GA

- > Turn in sketchbook.
- ➤ Wait for instruction.

Today, we will:

1: Paint clay slab project

3: Finish scratch art; introduce Op Art

5: Weave—complete, remove from

loom; DUE TODAY

Can you figure out the visual puns?





SB 10: Due 12/12 or 13

Bridge Drawing—draw a bridge over a small body of water (example: bathtub, pool, puddle)

- Fill the page
- Add details
- Color/Shade
- Show effort



Thurs., December 6, 2018 GA

- > Turn in sketchbook.
- ➤ Wait for instruction.

Today, we will:

- Warp our looms
- Begin tabby weaving

Can you figure out the visual puns?





SB 10: Due 12/12 or 13

Bridge Drawing—draw a bridge over a small body of water (example: bathtub, pool, puddle)

- Fill the page
- Add details
- Color/Shade
- Show effort



Thur., Dec. 6, 2018 Intro

- > Turn in sketchbook.
- > Collect materials.

Today, we will:

Work on Tube Sculpture construction

Can you figure out the visual puns?

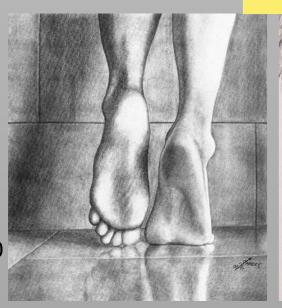




SB9: Feet

DUE 12/13

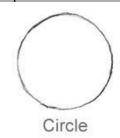
- Can be nonhuman
- Fill page
- Add detail
- Color/shade
- Effort—min. 30 minutes




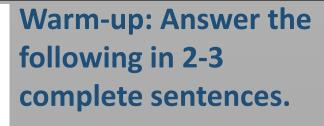


Fri., December 7, 2018 GA

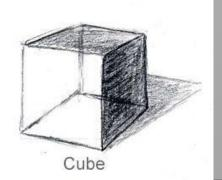
- > Collect sketchbook.
- > Complete warm-up.











What is SHAPE?
What is FORM?
What does form DO in a painting/drawing?

Today, we will:

1: Scratch myth scene onto vase

3: Work on Op Art


5: Introduce and work on Op Art

6: Weave—dovetail

SB 10: Due 12/12 or 13


Bridge Drawing—draw a bridge over a small body of water (example: bathtub, pool, puddle)

- Fill the page
- Add details
- Color/Shade
- Show effort



Fri., Dec. 7, 2018 Intro

- > Collect sketchbook.
- Complete warm-up.
- > Collect materials.



Warm-up: Answer the following in 3-5 complete sentences.

types of balance.
What type of balance does the work at the left have?

Today, we will:

Work on Tube Sculpture construction

SB9: Feet

DUE 12/13

- Can be nonhuman
- Fill page
- Add detail
- Color/shade
- Effort—min. 30 minutes

